# WINEGARD®

# Chromstar® 2000 Antenna Preamplifiers

MADE IN U.S.A. **INSTRUCTIONS** 

Models AP-2870 & AP-2880 Dual Input, 82 Channel Models AP-8275, AP-8700 & AP-8780, 8800, & HDP-269 82 Channel Models AP-4700 & AP-4800 UHF Only Models AP-3700 & AP-3800 VHF Only

WARNING: TO PREVENT FIRE OR SHOCK HAZARD. DO NOT EXPOSE POWER SUPPLY SECTION OF THIS APPLIANCE TO RAIN OR MOISTURE.

## NOTE

If FM interference is a problem in your area, it is recommended that you temporarily hook up the preamplifier near the TV for ease of tuning the variable FM trap.

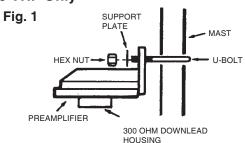
#### PREAMPLIFIER INSTALLATION

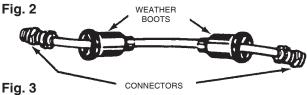
**STEP 1:** Mount the preamplifier on the mast within easy reach. See Figure 1.

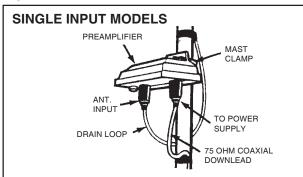
#### NOTE

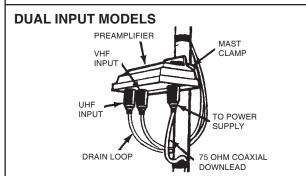
The further the preamplifier from the antenna(s), the lower the input signal.

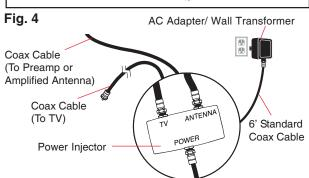
- STEP 2: Slide weather boots over the antenna downlead(s) and attach connectors. See Figure 2.
- STEP 3: Attach the antenna downlead(s) to antenna(s) and other end(s) to preamplifier, leaving a sufficient slack in the cable(s) to form a drain loop. See Figure 3.
- STEP 4: Slide the weather boots over the cable connector(s) and boot collar(s) on the preamplifier and antenna(s).
- STEP 5: The 75 ohm coaxial downlead may be secured to the mast by taping or the use of stand-off insulators.
- STEP 6. Attach "F" connector on downlead cable to power injector jack marked "ANTENNA". See figure 4.
- STEP 7. Attach "F" connector on cable to analog TV/DTV receivers to jack marked "TV". See figure 4.
- STEP 8. Connect one "F" connector on supplied black RG-6 cable to jack marked "PWR IN". Connect the other "F" connector on supplied RG-6 cable to jack on supplied AC wall transformer. See Figure 4.
- **STEP 9.** Mount power injector to wall using supplied screws. Plug in AC wall transformer to household wall outlet.











NOTE: This power supply is equipped with a Polyswitch. If there is a short between the preamp and the power supply, it will shut the power supply off until the short is removed.

## TIPS:

If splitting the signal to multiple TVs or combining with another signal source, it is strongly recommended that the power injector be installed between the preamplifer and the splitter/combiner input. In this case, the cable connection from the "TV" jack of the power injector goes to the splitter input or valid combiner input. Use splitters rated from 54-806 MHz or wider bandwidth (commonly 5-1000 MHz) for over-the-air television signal distribution.

Additional distribution/inline amplifiers must be installed FOLLOWING the TV output of the power injector, NOT on the downlead cable line connecting to the ANTENNA port. Check TV picture quality, if the power injector LED is glowing when powered, and antenna alignment prior to adding additional line amplifiers.

To maximize the operating life of the amplifier, install the power injector close to the TV receiver (if only one will be used with the antenna) or the first signal split. A maximum preamp-to-power injector length of 200 feet RG-6 or 150 feet RG-59 is acceptable.

If the power injector needs to be installed in an area where a household wall outlet is out of reach using the supplied RG-6 power cable, that cable may be replaced with separate RG-6 (up to 200 feet) or RG-59 (up to 150 feet) cable to extend the power line to an accessible wall outlet.

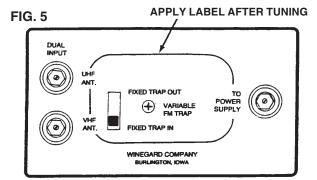
#### FM TRAP OPERATION (Not applicable to Models AP-4700, AP-4800, or HDP-269)

The preamplifier features two FM traps, one fixed and the other variable. The preamplifier is shipped with the fixed FM in the "FIXED TRAP IN" position and the variable FM trap tuned out of the FM band (about 108 MHz). See Figure 5.

If FM reception is desired, move the FM trap switch to the "FIXED TRAP OUT" position.

FM interference is indicated by "herringbone" patterns appearing on any VHF channel (2 through 13). If this interference is present, verify the FM trap is in the "FIXED TRAP IN" position. If interference is still present, turn the "VARIABLE FM TRAP" screw **very slowly** while observing the TV channel with the greatest interference until the picture clears. See Figure 5.

The variable FM trap can also be used with the fixed FM trap in the "FIXED TRAP OUT" position. This allows you to receive FM and tune out a specific FM station that is causing interference. This is performed the same as the proceeding paragraph except the FM trap is in the out position.



# **APPLY LABEL**

**NOTE:** A label is supplied so you can enter the installation date and record the frequency the variable trap is tuned to. Once tuning is complete, apply the label to the bottom of the preamplifier to seal openings. See figure 5.

For models without traps, apply the label to the bottom of the preamplifier to seal openings.

#### **CONSUMER 90 DAY WARRANTY**

The Winegard Company warrants this Winegard product against any defects in materials or workmanship within 90 (ninety) days from date of purchase. No warranty claim will be honored unless at the time the claim is made, you present proof of purchase to an authorized Winegard dealer (if unknown, please contact Winegard Company, 3000 Kirkwood Street, Burlington, IA 52601-2000, telephone 319-754-0600).

Winegard Company (at its option) will either repair or replace the defective product at no charge to you. This warranty covers parts, but does not cover any costs incurred in removal, shipping or reinstallation of the product. The warranty does not extend to products which have been subjected to misuse, improper installation, or to damage caused by wind, lightning, ice or other occurrences over which the manufacturer has no control.

The 90 Day Warranty is provided on the condition that the equipment is properly delivered with all handling and freight charges prepaid to your Winegard dealer for return to our factory for repair or replacement. Winegard dealers will arrange for the replacement or repair and return to you without charge the product which failed due to defective material or workmanship.

WINEGARD COMPANY WILL NOT ASSUME ANY LIABILITIES FOR ANY OTHER WARRANTIES, EXPRESS OR IMPLIED, MADE BY ANY OTHER PERSON.

ALL OTHER WARRANTIES WHETHER EXPRESS, IMPLIED OR STATUTORY INCLUDING WARRANTIES OF FITNESS FOR A PARTICULAR PURPOSE AND MERCHANTABILITY ARE LIMITED TO THE 90-DAY PERIOD OF THIS WARRANTY.

The foregoing shall be the sole and exclusive remedy of any person, whether in contract, tort or otherwise, and Winegard shall not be liable for incidental or consequential damage or commerical loss, or from any other loss or damage except as set forth above.

Some states do not allow limitations on how long an implied warranty lasts, or the exclusion of limitation of incidental or consequential damages, so the above limitations or exclusions may not apply to you.

This warranty gives you specific legal rights and you may also have other rights which vary from state to state.